Snap-tite 75 Series

Screw-to-Connect Couplings



Heavy Duty Threaded Connection in a Wide Range of Sizes

The rugged 75 Series is designed and constructed for high pressure hydraulic service. Although these couplings are used in a broad variety of heavy duty applications, a primary usage is in oil fields and offshore drilling. Other applications include cranes, power tongs, horizontal boring and dewatering.

Available in sizes 3/4" through 4", in steel or stainless steel construction. The 3/4" size has a hex nut sleeve. All other sizes have a wing nut style connection.



Contact Information:

Parker Hannifin Manufacturing Sweden AB

Quick Coupling Division Europe Västra Skogsrovägen 1

Västra Skogsrovägen 1 54106 Skövde – Sweden

Phone +46 500 44 36 00 Fax +46 500 44 36 20 tema-rfq@parker.com

www.parker.com

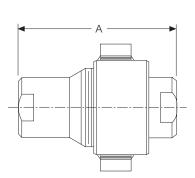
75 Series Features:

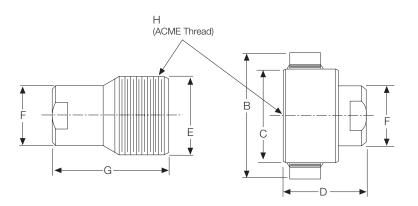
- Connect under residual pressure
- Up to 345 bar rated pressures
- Screw-to-connect
- Rugged steel construction with zinc trivalent chromate plating
- Stainless steel construction also available
- Wide range of sizes
- Choice of seal materials to handle a variety of fluids
- DBP version is "Fire Safe" rated to API 16D



Technical and Dimensional Information

Size: 3/4" thru 4"



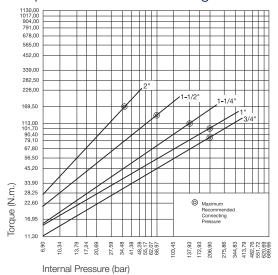


Size	A mm	B mm	C (Ø) mm	D mm	E (Ø) mm	F mm	G mm	H (ACME)
3/4"	123,19		47,50¹	72,14	44,45	34,29	83,06	1 3/4"-8
1"	153,32	107,95	69,85	87,63	57,15	44,96	105,92	2 1/4"-6
1 1/4"	197,10	120,65	82,55	111,76	66,55	54,36	136,14	2 5/8"-6
1 1/2"	220,98	146,05	95,25	128,02	82,30	63,50	151,64	3 1/4"-4
2"	225,27	171,45	120,65	154,18	101,60	82,55	179,07	4"-4
2 1/2"	257,30	203,20	152,40	134,37	127,00	85,85	189,48	5"-4
3"	268,73	215,90	165,10	148,34	152,40	107,95	209,80	6"-4
4"	313,94	279,40	177,80	180,59	168,40	133,35	238,76	6 5/8"-4

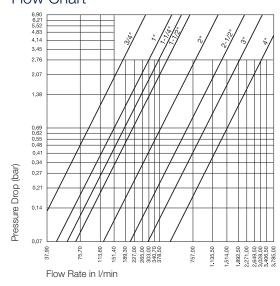
 $^{^{\}mbox{\scriptsize 1}}$ Hex dimensions are taken from flat of hex and not across corners.

Note: Wrench flats are special order. See "How to Order".

Torque Values for Connecting Under Pressure



Flow Chart



Decimal dimensions are \pm 1.5mm.

Dimensions are subject to change without notice.

Part configurations are typical and do not necessarily represent actual appearance.

Technical and Dimensional Information

Size: 3/4" thru 4"

Size	Spillage	Air Inclusion	Steel				316 Stainless Steel (Connected Only)		
	(cc)	(cc)	Max. Working Pressure Min. Burst Pressure		1	Max. Working Pressure			
			PSI	Bar	PSI	Bar	PSI	Bar	
3/4"	8	12	5.000	345	20.000	1.379	3.000	207	
1"	16	25	5.000	345	20.000	1.379	3.000	207	
1 1/4"	31	48	5.000	345	15.000	1.035	3.000	207	
1 1/2"	64	98	5.000	345	15.000	1.035	3.000	207	
2"	141	205	5.000	345	15.000	1.035	3.000	207	
2 1/2"	204	368	3.000	207	6.000	414	-	-	
3"	320	480	3.000	207	6.000	414	-	-	
4"	400	610	400	28	1.000	69	-	-	

Burst pressures listed were taken at the point at which failure rendered the quick-disconnect inoperative. (Proof pressure equals 1-1/2 times the operating pressure). **NOTE:** Pressure Ratings were established under static pressure conditions.

Dust Plugs and Caps

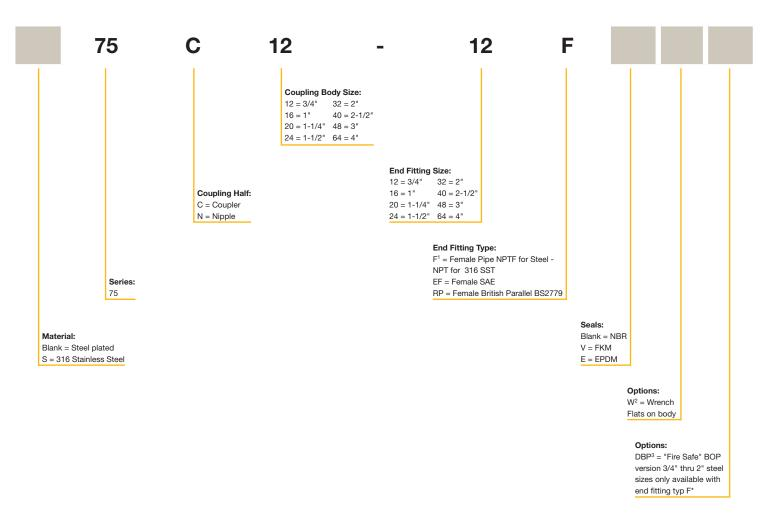
Size	Dust Plug	Dust Cap	
3/4"	75MDP-12	75MDC-12	
1"	75MDP-16	75MDC-16	
1 1/4"	75MDP-20	75MDC-20	
1 1/2"	75MDP-24	75MDC-24	
2"	75MDP-32	75MDC-32	
2 1/2"	75MDP-40	75MDC-40	
4"	75MDP-64	75MDC-64	

Repair Kits

Size	Coupling Kit	Plug Kit	O-Ring / Back-Up Ring
3/4"	75C12-SPK	75N12-SPK	75-12-56
1"	75C16-SPK	75N16-SPK	75-16-56
1 1/4"	75C20-SPK	75N20-SPK	75-20-56
1 1/2"	75C24-SPK	75N24-SPK	75-24-56
2"	75C32-SPK	75N32-SPK	75-32-56
2 1/2"	75C40-SPK	75N40-SPK	75-40-56
4"	75C64-SPK	75N64-SPK	75-64-56

For impulse applications contact your Parker sales team.

Ordering Information



 $^{^{\}rm 1}$ For sizes up to 3", NPTF threads. For sizes over 3", NPT threads.

Note: Seal material code not applicable with DBP option-leave blank.

Notes:

- · Not all configurations are standard product offering. Contact your Parker sales team for price and delivery.
- Couplings greater than DN 25 operating with pressure above 10 bar are restricted to be used with liquid fluids group 2 acc to PED 2014/68/EU. Couplings used with gases of fluid group 2 must consider PED 2014/68/EU if used with Nominal Diameter greater than DN 32 and are limited to a product of PS x DN greater than 1000 bar. For fluids Group 1 please see catalogue "Snap-tite H, IH,& PH Series", (LEAF/3800-H Series/UK)

© 2015 Parker Hannifin /480



Parker Hannifin Manufacturing Sweden AB

Quick Coupling Division Europe Västra Skogsrovägen 1 54106 Skövde - Sweden Phone +46 500 44 36 00 +46 500 44 36 20 Fax

www.parker.com

² Not available on 2" EF coupler. Standard on 2-1/2" and larger sizes (code not needed).

³ DBP available in 3/4" through 2" sizes. Steel material only.